Middle-Skill Workers in Today's Labor Market

Symposium on the Supply Chain for Middle-Skill Jobs: Education, Training, and Certification Pathways

The National Academies June 24-25, 2015

Alicia Sasser Modestino, Northeastern University



Northeastern University School of Public Policy and Urban Affairs

Shifts in the Supply of and Demand for Skill

Why should we be concerned about the labor market for middle-skill workers?

- Some point to a current or future "shortage" of labor in the U.S. arising from slower population growth and an older workforce that is retiring.
- Others point to a potential "mismatch" between worker skill levels and the skills demanded by employers arising from structural changes in the economy as we shift away from manufacturing towards more knowledge based industries.
- Bottom line: we need not only a sufficient number of workers but also a workforce with the right mix of skills to meet the needs of the nation's economy.

How should we think about labor market imbalances for middle-skill workers?

- In the press, the terms "labor shortage" and "skills mismatch" are often used to describe situations that reflect tight labor market conditions but not actual shortages or mismatches.
- In economics, the most widely used definition identifies such imbalances in a dynamic sense as occurring "when the number of workers available (the supply) increases less rapidly than the number demanded at the salaries paid in the recent past."
- Yet, under some conditions, an imbalance between labor supply and demand may persist for long periods of time.

What are the key policy questions?

How has the skill mix of the U.S. workforce changed during the Great Recession in comparison to that demanded by employers?

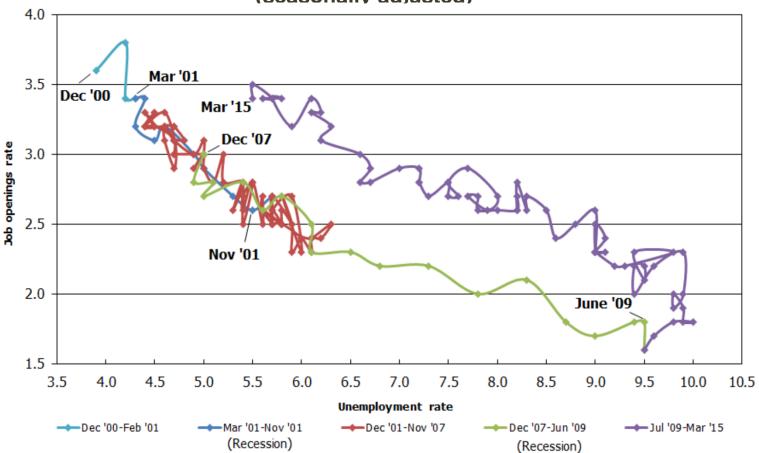
What are the labor supply constraints that the nation will likely face in the future? How will this compare to the mix of skills associated with projections of employment over the coming decade?

What role can public policy play in addressing the potential gaps in the nation's labor force over the coming decade?

Academic versus Employer Perspectives

The upward shift in the Beveridge curve started a debate regarding the nature of unemployment in the U.S. as some have interpreted it as a deterioration in the matching or hiring process in the economy.

Figure 1. The Beveridge Curve: Job Openings versus Unemployment Rate (seasonally adjusted)



Source: Bureau of Labor Statistics, Current Population Survey and Job Openings and Labor Turnover Survey, May 12, 2015.

The academic literature largely finds a limited role for structural labor market mismatch relative to cyclical factors associated with the Great Recession.

Comparing U/V ratios across industries over time, economists estimate that between one-third and one-half of the increase in unemployment during the Great Recession can be attributed to structural factors related to labor market mismatch (Sahin et al 2015, Canon, Chen, and Marifian 2013).

- Comparing U/V ratios across industries over time, economists estimate that between one-third and one-half of the increase in unemployment during the Great Recession can be attributed to structural factors related to labor market mismatch (Sahin et al 2015, Canon, Chen, and Marifian 2013).
 - Limitations: use highly aggregated data, unable to clearly determine mechanisms, can reflect factors other than mismatch (e.g. recruitment intensity)

- Comparing U/V ratios across industries over time, economists estimate that between one-third and one-half of the increase in unemployment during the Great Recession can be attributed to structural factors related to labor market mismatch (Sahin et al 2015, Canon, Chen, and Marifian 2013).
- Comparing S/D ratios by industry over time, economists find that structural mismatch may account for 20 to 30 percent of the rise in unemployment during the Great Recession (Rothwell 2012; Carnevale, Smith, and Strohl 2012; Manyika et al. 2011, Estevau and Tsounta 2011).

- Comparing U/V ratios across industries over time, economists estimate that between one-third and one-half of the increase in unemployment during the Great Recession can be attributed to structural factors related to labor market mismatch (Sahin et al 2015, Canon, Chen, and Marifian 2013).
- Comparing S/D ratios by industry over time, economists find that structural mismatch may account for 20 to 30 percent of the rise in unemployment during the Great Recession (Rothwell 2012; Carnevale, Smith, and Strohl 2012; Manyika et al. 2011, Estevau and Tsounta 2011).
 - Limitations: use education as a proxy for skill, unable to account for heterogeneity of skill within education levels

- Comparing U/V ratios across industries over time, economists estimate that between one-third and one-half of the increase in unemployment during the Great Recession can be attributed to structural factors related to labor market mismatch (Sahin et al 2015, Canon, Chen, and Marifian 2013).
- Comparing S/D ratios by industry over time, economists find that structural mismatch may account for 20 to 30 percent of the rise in unemployment during the Great Recession (Rothwell 2012; Carnevale, Smith, and Strohl 2012; Manyika et al. 2011, Estevau and Tsounta 2011).
- Data on wages and vacancies that suggest possible imbalances within narrowly-defined occupations and/or regional labor market areas appear to be temporary in nature (Rothstein 2012), driven by supply-side conditions (Modestino et al 2015, Beaudry et al 2013) or exaggerated (Capelli 2014).

Employer surveys and industry reports highlight potential labor market mismatches within certain sectors of the economy, particularly in manufacturing, healthcare, and construction.





(LBDEING

"US manufacturing sees shortage of skilled factory workers." The Washington post

Boiling point? The skills gap in U.S. manufacturing

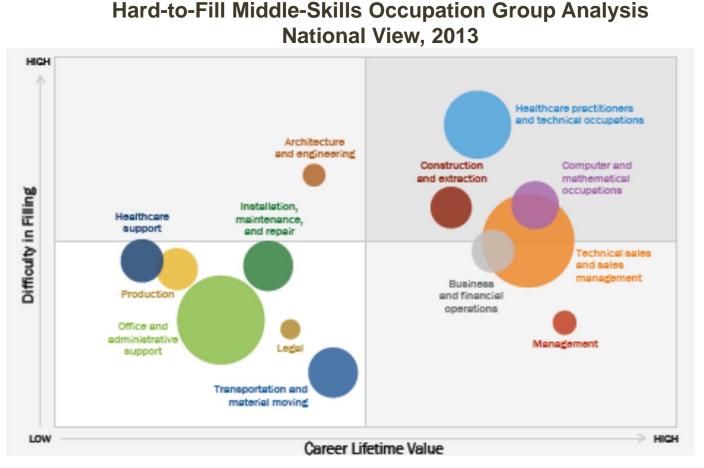


"Shortage of Skilled Workers Ripples Across Housing Market." THE WALL STREET JOURNAL.



"Companies Say 3 Million Unfilled Positions in Skill Crisis." **BloombergBusiness**

Consulting studies report that vacancies in healthcare practitioners and technical workers, computer and mathematical positions, and technical sales and sales management positions were the most difficult to fill.



Source: Accenture, Burning Glass Technologies, Harvard Business School. 2014. "Bridge the Gap."

Notes: Bureau of Labor Statistics, 2013 Occupational Employment Statistics dataset; Burning Glass Technologies' database of online job postings for 2013. The number of construction and extraction jobs is an estimate.

How can we reconcile the academic literature with the evidence presented by employer surveys and industry reports?

Conceptual: Economists think of skills as being quite portable with the exception of firm-specific human capital. Yet jobs have become more specialized over time such that training in even a detailed occupation does not mean that all jobs in that category are open to you.

Medical Records Coder

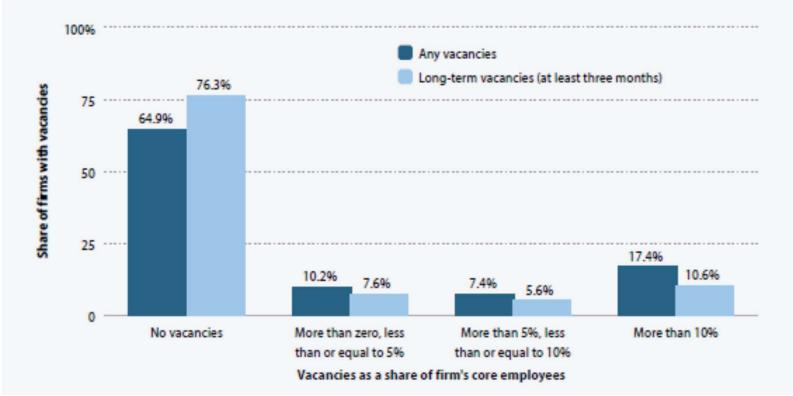
Medical Records Coding is responsible for managing and coordinating the medical records staff involved in coding and abstracting diagnosis, treatments and other information from patient records. The manager is the primary coding and documentation consultant, and an ongoing resource to the leadership, physicians, non physician providers, and the Compliance department.

Job Requirements

- Must be certified as an AHIMA Certified Coding Specialist (CCS).
- Bachelors' degree in Medical Record Technology, Health Services Administration, Nursing or Finance/Business.
- Five years coding experience.
- Thorough knowledge of coding practices and official guidelines, HCPCS, ICD and CPT codes.
- Experience using electronic medical record/health record systems such as Cerner, EPIC or other comparable systems desired.
- Demonstrated auditing skills for coding quality and compliance.
- Strong interpersonal and analytical skills.

How can we reconcile the academic literature with the evidence presented by employer surveys and industry reports?

Representation: The employers responding to the surveys are the "squeaky wheels" of the labor market and do not represent the experience of the average firm.



Employee vacancies among U.S. manufacturing firms

Source: MIT's Production in the Innovation Economy (PIE) Manufacturing Survey (2012–2013) as reported in Osterman and Weaver. 2014. "WHY CLAIMS OF SKILLS SHORTAGES IN MANUFACTURING ARE OVERBLOWN." EPI Issue Brief #376.

How can we reconcile the academic literature with the evidence presented by employer surveys and industry reports?

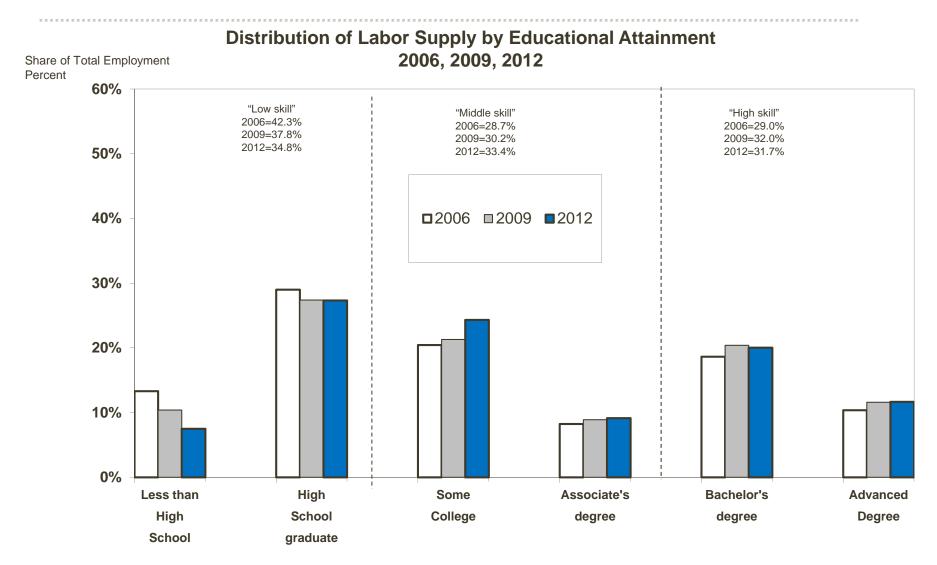
Conceptual: Economists think of skills as being quite portable with the exception of firm-specific human capital. Yet jobs have become more specialized over time such that training in even a detailed occupation does not mean that all jobs in that category are open to you.

Representation: The employers responding to the surveys are the "squeaky wheels" of the labor market and do not represent the experience of the average firm.

Coordination: there may not be an actual skills mismatch but rather a coordination problem to solve between employers and workers regarding the necessary skill set.

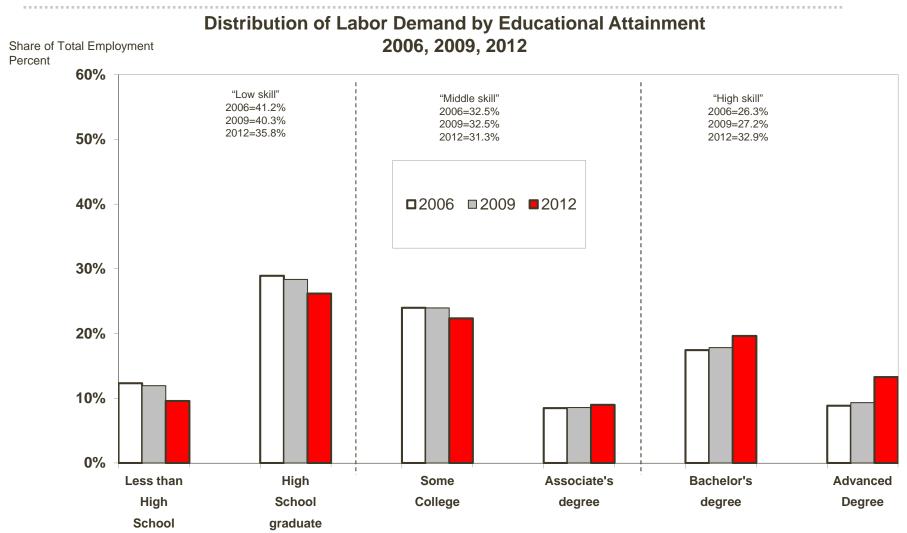
Supply/Demand Measures

The share of middle-skill workers has increased steadily since 2006, while the share of low-skill workers has decreased.



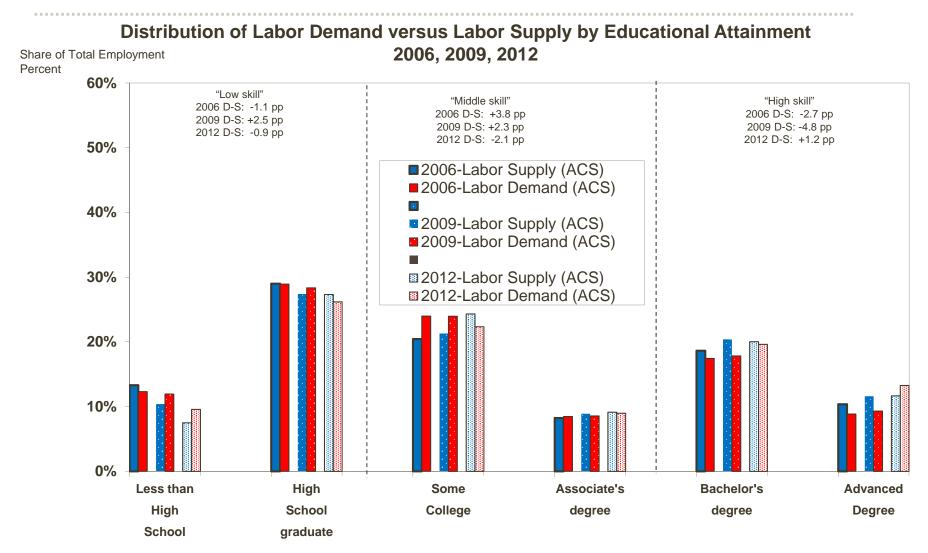
Source: Author's calculations based on the educational attainment of the resident population using the 3-Year combined American Community Survey,

Labor demand appears to have decreased for low-skill jobs, increased for high-skill jobs, and held steady in the middle.



Source: Author's calculations based on total demand equal to employment by detailed occupations for 2012 reported by the Bureau of Labor Statistics plus vacancies reported by Burning Glass Technologies. Total demand is categorized by skill level using educational attainment as calculated from the 3-year 2012 American Community Survey. See the data appendix for more details on the methodology.

Prior to the Great Recession, there appeared to be a potential mismatch in the middle of the labor market that has since abated.

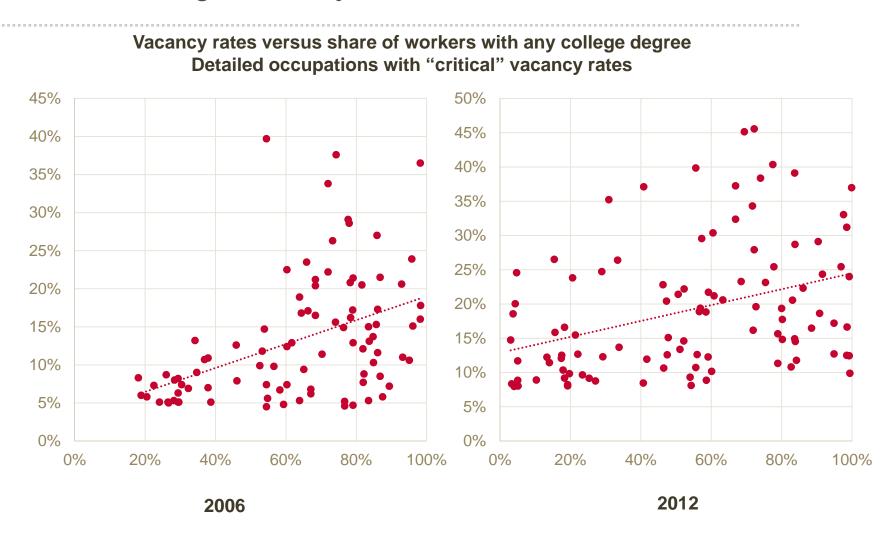


Source: Author's calculations. See the previous two slides for details of labor supply and demand calculations.

Major occupation groups with persistently high vacancy rates both before and after the Great Recession employ a high share of middle-skill workers.

| | 2006 | | 2012 | | 2012 |
|--|-----------------|------------------|-----------------|------------------|--|
| Major Occupation Group | Vacancy rate | Vacancy Share | Vacancy rate | Vacancy Share | Share of Workers that are Middle-Skill |
| Computer and mathematical science occupations | 17.3% | 14% | 18.6% | 17% | 27.7% |
| Management occupations | 9.0% | 14% | 8.5% | 14% | 28.4% |
| Architecture and engineering occupations | 7.7% | 5% | 10.4% | 5% | 27.4% |
| Healthcare practitioners and technical occupations | 6.6% | 12% | 6.9% | 10% | 38.3% |
| Life, physical, and social science occupations | 6.3% | 2% | 8.5% | 2% | 13.5% |
| Business and financial operations occupations | 5.0% | 8% | 7.9% | 10% | 26.1% |
| Arts, design, entertainment, sports, and media | 4.7% | 2% | 5.3% | 2% | 27.1% |
| Legal occupations | 2.7% | 1% | 5.4% | 1% | 15.6% |
| Sales and related occupations | 2.7% | 10% | 4.1% | 11% | 34.9% |
| Community and social services occupations | 2.5% | 1% | 4.0% | 2% | 21.3% |
| Office and administrative support occupations | 2.1% | 13% | 2.9% | 11% | 44.5% |
| Healthcare support occupations | 2.0% | 2% | 2.2% | 2% | 47.7% |
| Installation, maintenance, and repair occupations | 2.0% | 3% | 2.8% | 3% | 38.8% |
| Transportation and material moving occupations | 1.4% | 3% | 1.3% | 2% | 27.4% |
| Personal care and service occupations | 1.4% | 1% | 1.2% | 1% | 37.0% |
| Construction and extraction occupations | 1.1% | 2% | 0.5% | 1% | 26.7% |
| Production occupations | 1.1% | 3% | 1.7% | 2% | 28.0% |
| Farming, fishing, and forestry occupations | 1.0% | 0% | 0.3% | 0% | 13.9% |
| Protective service occupations | 0.9% | 1% | 2.0% | 1% | 47.0% |
| Building and grounds cleaning and maintenance | 0.8% | 1% | 0.6% | 1% | 21.5% |
| Food preparation and serving related occupations | 0.8% | 2% | 0.7% | 1% | 28.9% |
| Education, training, and library occupations | 0.7% | 2% | 1.9% | 3% | 16.3% |
| Total | 2.9% | | 4.0% | | 31.3% |

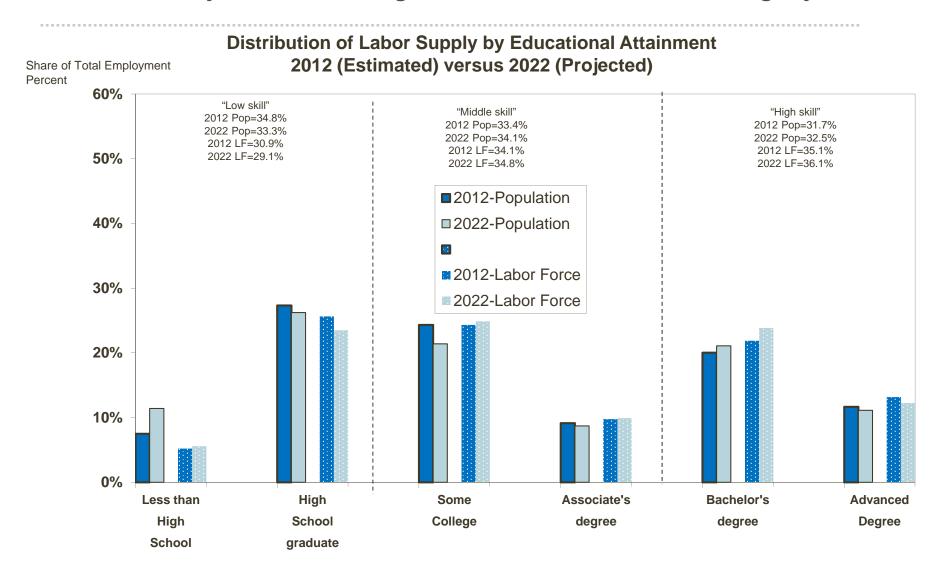
Detailed occupations that employ a greater share of middle- and high-skill workers had higher vacancy rates in both 2006 and 2012.



Source: Vacancy rates are the author's calculations based on vacancies reported by the Help Wanted Online Survey from the Conference Board (2006) and Burning Glass Technologies (2012). The share of workers with any college degree are the author's calculations using the 3-Year combined American Community Survey. Occupations with "critical" vacancies as evidenced by having both a higher than average vacancy rate and vacancy share in the respective year.

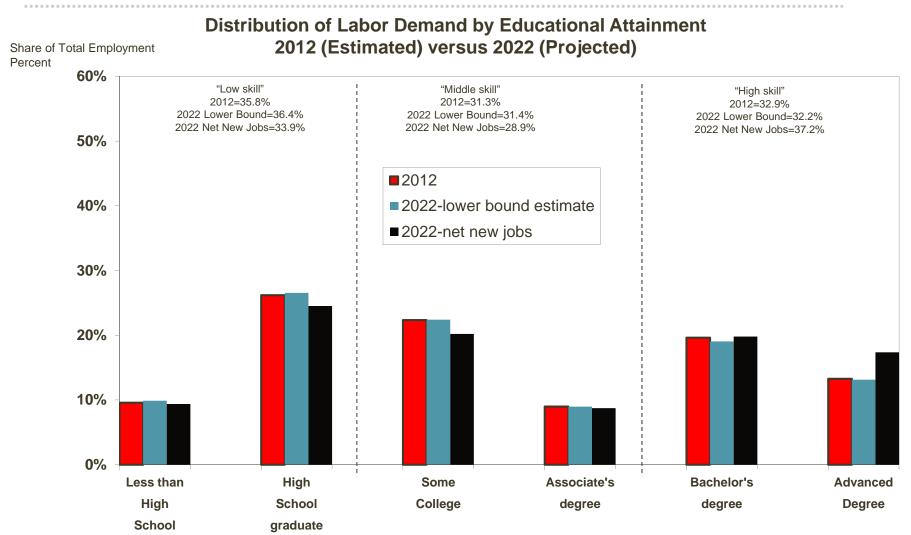
Population and Employment

Projected labor supply suggests that the share of middle-skill workers will hold steady while that of high-skill workers will increase slightly.



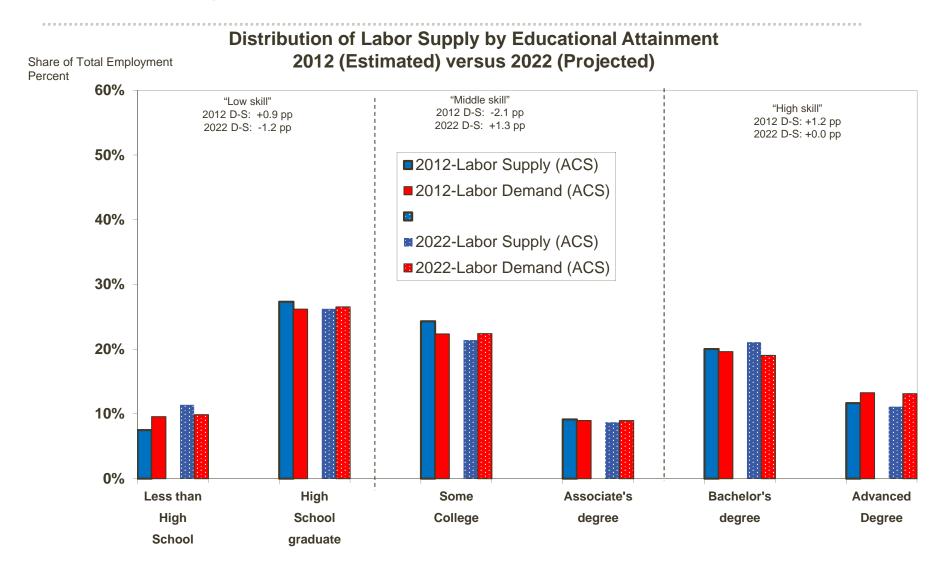
Source: Author's projections of labor supply using a cohort component model . See data appendix for details.

Projected labor demand suggests that a greater share of net new jobs due to growth and replacement will be high-skill.



Note: Author's calculations based on total demand equal to employment by detailed occupations for 2012 reported by the Bureau of Labor Statistics plus vacancies reported by Burning Glass Technologies. Total demand is categorized by skill level using educational attainment as calculated from the 3-year 2012 American Community Survey. See the data appendix for more details on the methodology.

Projected labor demand and supply suggest that any potential mismatch would likely occur in the middle of the distribution.



Changing Employer Requirements

Between 2007 to 2012 the share of workers with a Bachelor's degree in traditionally middle-skill occupations increased rapidly.

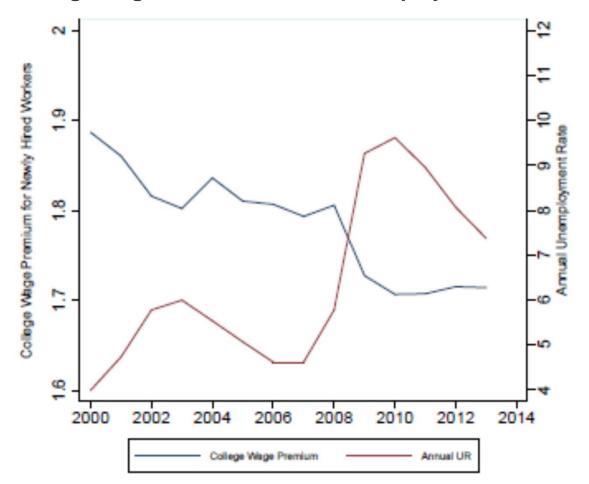


Change in Share of Workers with a Bachelor's Degree *Within* Occupations, 2007–2012

Source: ACS 1yr PUMS, IPUMS-USA, 2007 and 2012. Note: Sample restricted to employed persons aged 25–65.

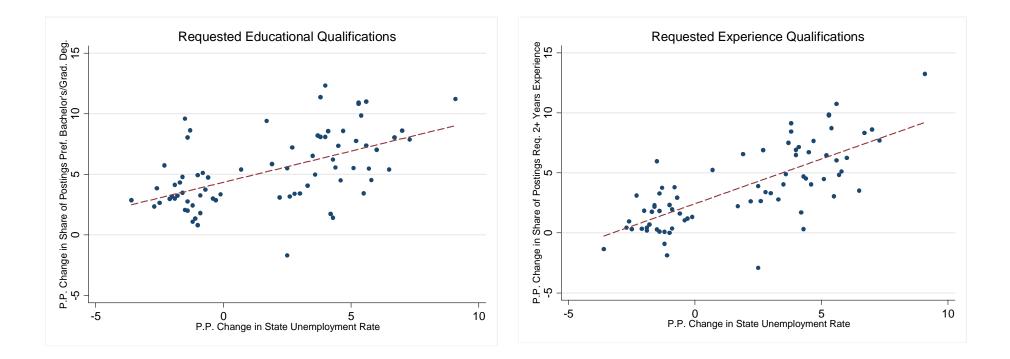
During a recession, the college wage premium for newly hired workers to decreases.

The College Wage Premium and the Unemployment Rate Over Time



Source: CPS Matched Monthly Sample, Federal Reserve Bank of Boston analysis of monthly CPS Data, 2000-2013.

There is a positive relationship between changes in the state unemployment rate and changes in the share of jobs requiring a bachelor's degree or 2+ years experience.



Source: Modestino, Shoag, and Ballance. 2015. Authors' analysis using job vacancy data from Burning Glass Technologies between 2007 and 2012.

CONCLUSIONS

Policy Recommendations

There are several reasons why some sort of policy intervention seems warranted the short-, mid-, and long-term.

In the long-term, the retirement of the Baby Boom generation will disproportionately shrink the supply of middle-skill workers such that it is unlikely to keep pace with demand.

- In the long-term, the retirement of the Baby Boom generation will disproportionately shrink the supply of middle-skill workers such that it is unlikely to keep pace with demand.
 - Market forces may alleviate much of this imbalance over time, yet the period of adjustment may be slow and the mechanisms inefficient.

- In the long-term, the retirement of the Baby Boom generation will disproportionately shrink the supply of middle-skill workers such that it is unlikely to keep pace with demand.
 Market forces may alleviate much of this imbalance over time, yet the period of adjustment may be slow and the mechanisms inefficient.
- In the mid-term, there are many margins along which employers can adjust, but these margins have different welfare implications that policymakers may want to take into account.

- In the long-term, the retirement of the Baby Boom generation will disproportionately shrink the supply of middle-skill workers such that it is unlikely to keep pace with demand.
 - Market forces may alleviate much of this imbalance over time, yet the period of adjustment may be slow and the mechanisms inefficient.
- In the mid-term, there are many margins along which employers can adjust, but these margins have different welfare implications that policymakers may want to take into account.
 - Employers may choose to increase productivity through greater automation or offshoring of production, rather than raising wages, raising concerns about the types of jobs that will be created and the possibility of lost opportunities for the nation's workers.

- In the long-term, the retirement of the Baby Boom generation will disproportionately shrink the supply of middle-skill workers such that it is unlikely to keep pace with demand.
 - Market forces may alleviate much of this imbalance over time, yet the period of adjustment may be slow and the mechanisms inefficient.
- In the mid-term, there are many margins along which employers can adjust, but these margins have different welfare implications that policymakers may want to take into account.
 - Employers may choose to increase productivity through greater automation or offshoring of production, rather than raising wages, raising concerns about the types of jobs that will be created and the possibility of lost opportunities for the nation's workers.
- In the short-term, the level and variance of quality in the middle-skill education category should be addressed aside from any concerns regarding overall mismatch in the labor market.

- In the long-term, the retirement of the Baby Boom generation will disproportionately shrink the supply of middle-skill workers such that it is unlikely to keep pace with demand.
 - Market forces may alleviate much of this imbalance over time, yet the period of adjustment may be slow and the mechanisms inefficient.
- In the mid-term, there are many margins along which employers can adjust, but these margins have different welfare implications that policymakers may want to take into account.
 - Employers may choose to increase productivity through greater automation or offshoring of production, rather than raising wages, raising concerns about the types of jobs that will be created and the possibility of lost opportunities for the nation's workers.
- In the short-term, the level and variance of quality in the middle-skill education category should be addressed aside from any concerns regarding overall mismatch in the labor market.
 - The completion rate at the nation's community colleges is extremely low such that most individuals in the "some college" category have no postsecondary credential.

Government, employers, and educational institutions all have a shared responsibility to play a role in coordinating future outcomes.

- Government should improve the flow of information. A top priority should be to improve the dissemination and feedback regarding what skills are in demand. Addressing sector specific information problems will require greater transparency and uniformity of information across employers, industry leaders, educators/trainers, and the government.
- Employers should cultivate talent pipelines. Employers need to identify potential career pathways and commit to building internal labor markets. Industry leaders need to establish recognized credentials in middle-skill competencies that can be used by employers to advance internal candidates or vet external ones.
- Supply-side institutions should work with employers to foster and support experiential learning. Many community colleges have traditionally seen their role as providing lowcost access to post-secondary education that can be used as a stepping-stone to a four year education. Yet playing a more active role in workforce development does not diminish, but rather enhances, that role—giving students multiple pathways to success that includes both employment and higher education.
- We can seize the "Opportunity." The recent passage of the Workforce Innovation and Opportunity Act (WIOA) represents an important opportunity for the nation's workforce development system to better serve employers and participants alike. Yet, it seems unlikely that a one-size-fits-all approach will be efficient or effective given that labor markets for middle-skill workers are inherently local.

Thank You!



Northeastern University School of Public Policy and Urban Affairs