Evaluation Data:

So You Have to do a Survey...



March 17, 2010





This material is based upon work supported by the National Science Foundation under Grant No. 0802245. $\ \, \textit{Any opinions, findings, and conclusions or} \,$ recommendations expressed in this material are those of the author(s) and do not necessarily reflect the views of the National Science Foundation.



Introductions

Stephanie Evergreen

Lori Wingate Peggie Weeks

Arlen Gullickson

Discussant

Peter Saflund



Presenter

The

Saflund Institute

Mark Viquesney



Host & Technical Coordinator



Presenter

Presenter

Moderator

WESTERN MICHIGAN UNIVERSITY

Evaluate @



Objectives



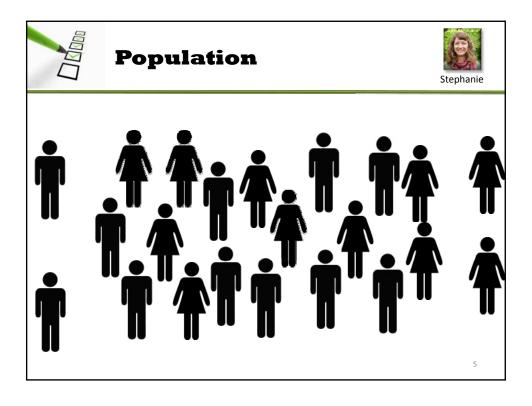
Peggie

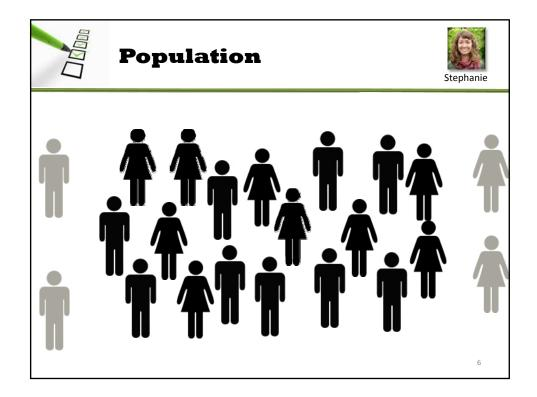
By the end of this webinar, you will

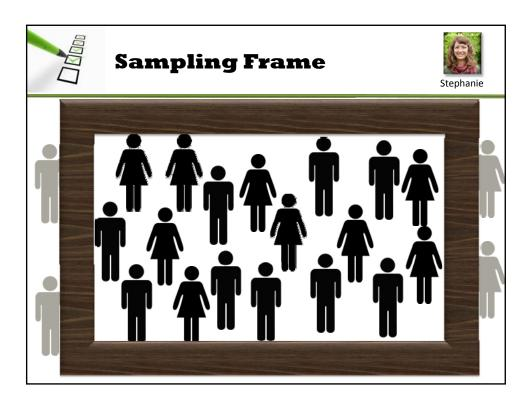
- Understand the fundamentals of identifying a survey sample
- Know how to improve survey response rates
- Be aware of data sources that can be tapped to complement surveys
- Know how to use various strategies for tracking students after they leave the education setting


Report findings to respondents in relevant & useful ways

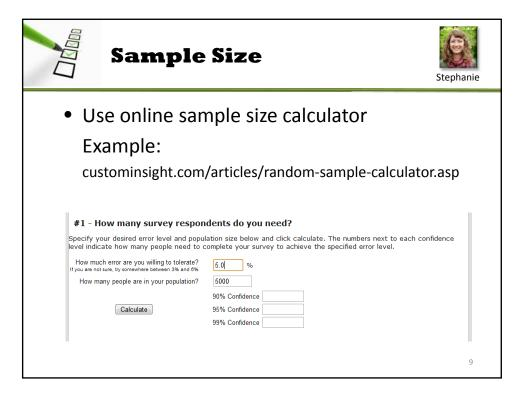
Use effective sampling & data collection strategies

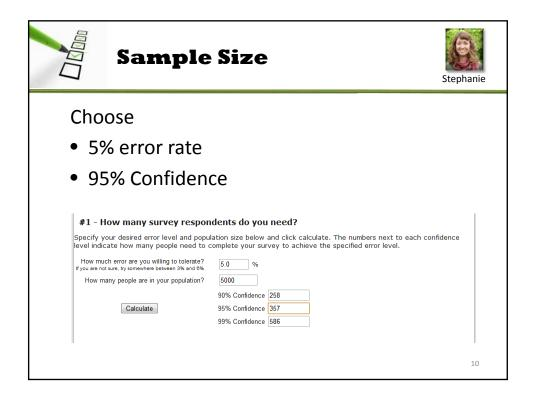


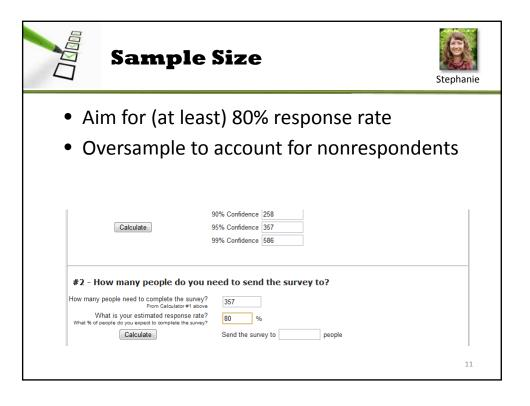


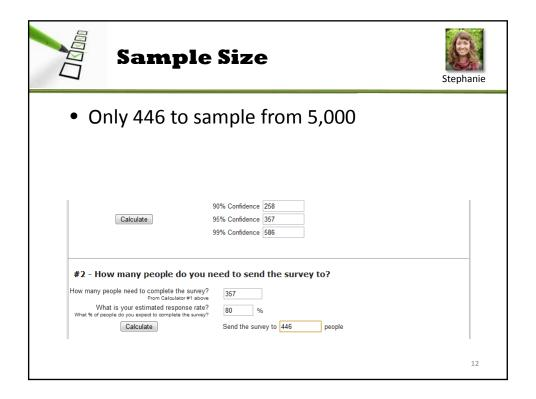


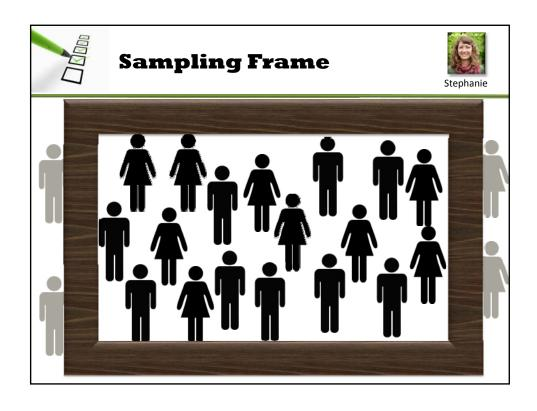


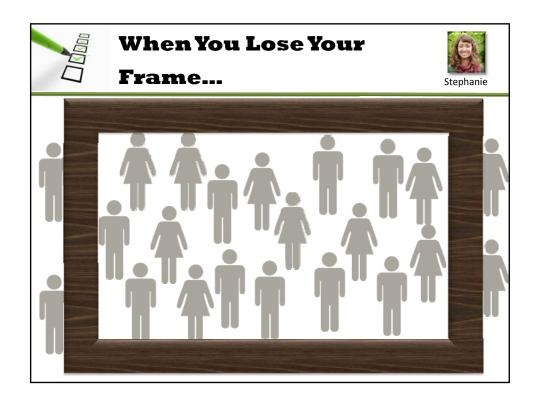


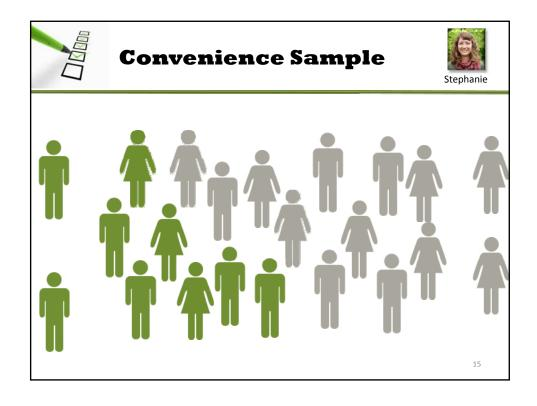




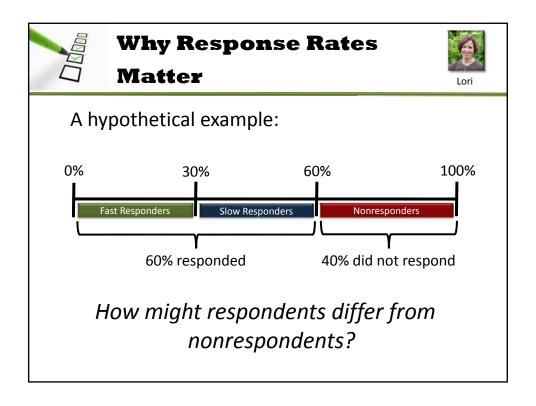
















Ensure Privacy



Lori

- Explain who will have access to individual responses & how the information will be used
- Be clear about anonymity v. confidentiality



19



Prime Your Respondents



Lori



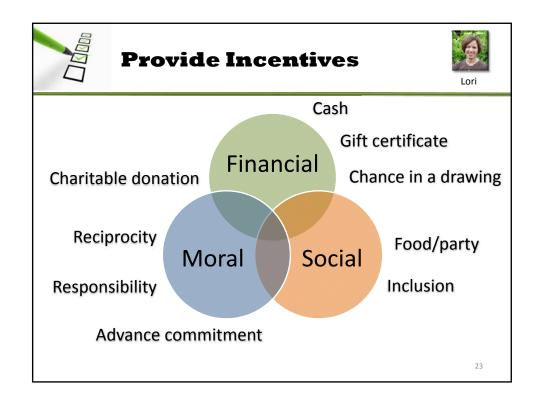
Let respondents know in advance...


- when the survey is coming & in what form
- what it's about
- why their response matters
- how long it will take to complete

20

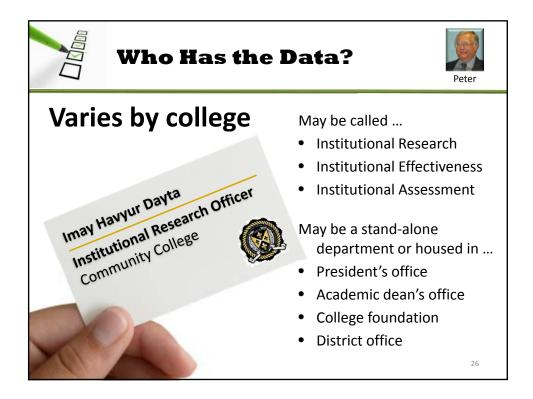














What Colleges Know About Students



- Demographics
- Educational intent
- Student status
- Grades
- Course enrollment
- Financial aid status



27



Questions these Data Can Address



Peter

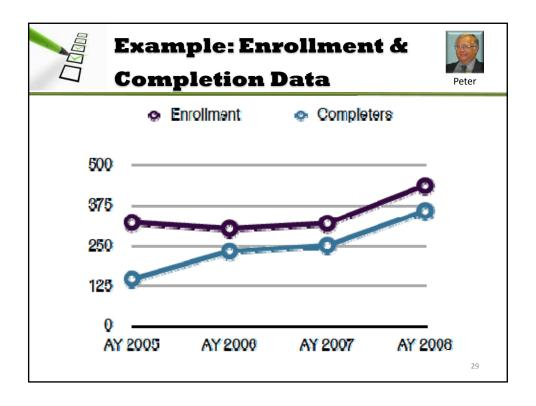
To what extent did...

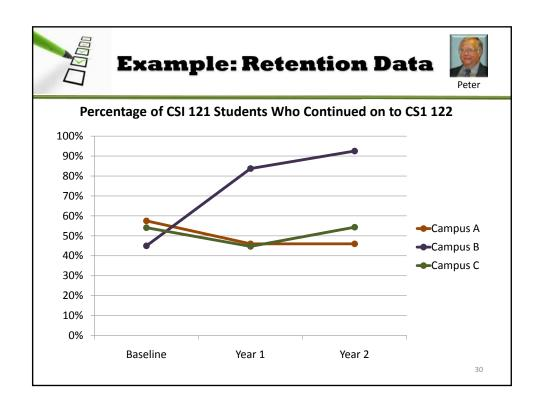
- grades
- retention and persistence
- performance in later courses
- graduation rates


... improve for defined student groups as a result of treatment?

How do treatment and control groups compare on key variables?

28







Practicalities &



Ask the Institutional Research Officer...

- How should data requests be made?
- How much lead time is needed?
- In what format(s) are the data provided?



Obstacles



- No longer captive
- Institutions don't track placement
- Many students leave with skills but no degree

